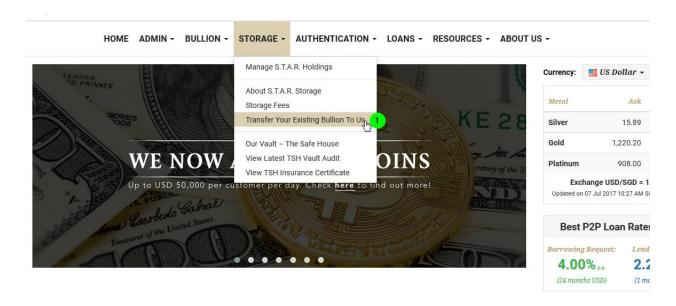
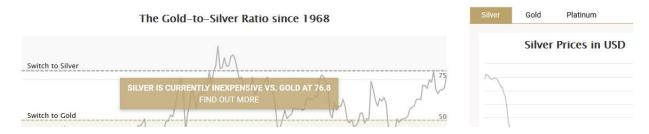

HOW TO TRANSFER IN BULLION





1. Click on STORAGE, then click on Transfer Your Existing Bullion To Us. You will then reach this page below:



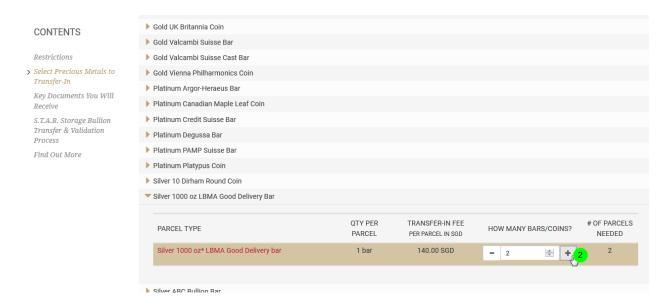
Restrictions

Restrictions

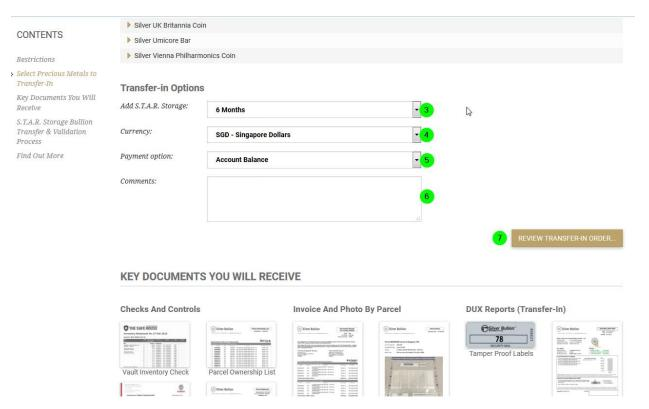
Select Preclous Metals to Transfer In.

Responding In.

Responding

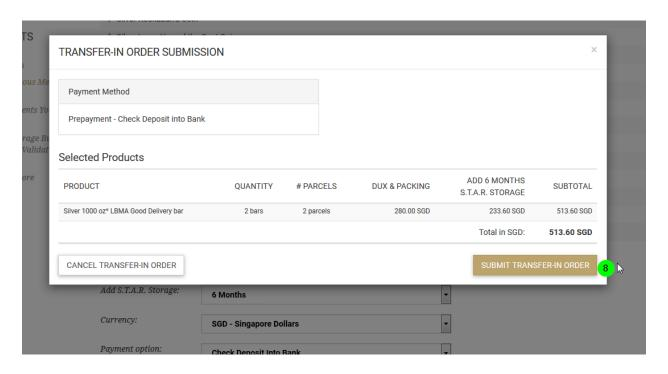


2. Select the product you wish to ship in, and type in the quantity (or click on the + button add more). The transfer-in charge is also mentioned on a per parcel basis.



- 3. Scroll down the page, and then specify how long you wish to prepay storage for.
- 4. Choose whether you wish to pay in SGD or in USD.
- 5. Let us know how you intend to pay.

- 6. Type in comments that would be helpful so we can guide you further on the process.
- 7. Click "REVIEW TRANSFER-IN ORDER..."



8. Review your order and then click on 'SUBMIT' once satisfied.

Once submitted, the order is created. It is simply a 'placeholder' order to fulfill the payment process.